Situation of Storage and Treatment of Accumulated Water including Highly Concentrated Radioactive Materials at Fukushima Daiichi Nuclear Power Station (231st Release)

December 11, 2015 Tokyo Electric Power Company

1. Introduction

This document is to report the following matters in accordance with the instruction of "Installment of treatment facility and storing facility of water including highly concentrated radioactive materials at Fukushima Daiichi Nuclear Power Station of the Tokyo Electric Power Company (Instruction) "(NISA No. 6, June 8, 2011), dated on June 9, 2011.

<Instruction>

TEPCO should report to NISA the situation of storing and treatment of the contaminated water in the Power Station and the future forecast based upon the current situation has to be reported to NISA as soon as the treatment facility starts its operation. Also, subsequently, continued report has to be submitted to NISA once a week until the treatment of the accumulated water in the Central Radioactive Waste Treatment Facility is completed.

2. Situation of storing and treatment of accumulated water in the building (actual record)

Stored amounts in each unit building (Units 1 to 4 (including condensers and trenches)) and stored and treated amounts, and other related data in the Accumulated Water Storing Facility as of December 10 are shown in the Attachment -1.

3. Forecast of storing and treatment

(1) Short term forecast

Water transfer is planned so that the levels of the accumulated water in Units 1&2 and Units 3&4 building will be maintained around at the level of OP. 3,000, based on the stored amount in the Accumulated Water Storing Facilities and the operating situation of the radioactive material treatment equipment. Water is transferred to the Process Main Building and/or High Temperature Incinerator Building as Accumulated Water Storing Facilities.

Treatment is implemented considering the state of storage and transfer of Accumulated Water Storing Facilities.

We assume stored amounts in each unit building (Units 1 to 4 (including condenser and trench)), and stored and treated amounts, and other related data in the Accumulated Water Storing Facilities as of December 17, as shown in Attachment -2.

(2) Middle term forecast

Regarding accumulated water in Unit 1&2 building and Unit 3&4 building, from the viewpoint of reducing the risks of discharging to the ocean and leaking into the groundwater, it is necessary to keep enough capacity for the accumulated water in the building until its level reaches OP. 4,000 and to keep the accumulated water level lower than the groundwater level. On the other hand, based on the view of limiting inflow of underwater to buildings and reducing the amount of emerged accumulated water, we are planning to transfer accumulated water keeping its level in the building around OP. 3,000 considering water tank capacity.

As for accumulated water of the Process Main Building and the High Temperature Incinerator Building, we are planning to treat the accumulated water considering the situation of construction of middle and low level waste water tanks, the operation factor of the radioactive material treatment instruments and duration for maintenance.

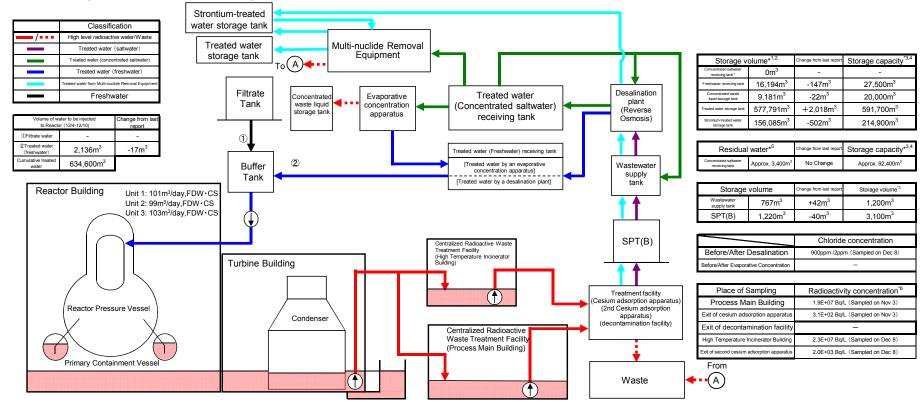
We forecast stored amounts in each unit building (Unit 1 to 4 (including condensers and trenches)), and storing and treatment situations in the Accumulated Water Storing Facilities for the next 3 months, as shown in Attachment -3.

Stored amounts in each building and the water storage equipment are forecasted to be unchanged in case transfer and treatment were implemented as scheduled without rain. However, it would be subject to change depending on the operation factor of the radioactive material treatment instruments and so on.

Also, the water treated at the radioactive material treatment equipment (fresh water and condensed salt water) can be stored in the middle and low level waste water tanks.

END

Storage and treatment of high level radioactive accumulated water (as of December 10, 2015)



Storage volume	Change from last	Water level in T/B *8	Storage Facility		Change from last report	Water level		Cumulative treated volume	Waste	produced	Change from last report	Storage capacity
Approx. 12,500m ³	-100m3	T.P.1,086 (O.P.2,543)	Process Main Building	Approx. 16,470m ³	+140m ³	T.P.3,295 (O.P. 4,657)	Approx.3,560m ³	Approx.	Sludge	597m ³	No Change	700m ^{3 *3}
Approx. 17,000m ³	+500m ³	T.P.1,576 (O.P.3,028)	High Temperature Incinerator Building	Approx.3,990m ³	+1,180m ³	T.P.1,050 (O.P. 2,946)	*7	1,389,670m ^{3*7}	Used vessels	2,893 ^{*9}	+3	6,055
Approx. 18,000m ³	+100m ³	T.P.1,608 (O.P.3,045)	Total	Approx. 20,460m ³							ted as a reference, because water le ne do not include those of the follow	
Approx. 18,200m ³	+400m ³	T.P.1,697 (O.P.3,136)							of t Fre	he tanks to the height of so- shwater receiving tank (app	called "down scale (DS)," where wa rox. 1,000m ³), Concentrated waste rox. 1,000m ³). Streatium toated w	ter gauges show 0%: liquid storage tank (approx.100m

Total Approx. 65,700r

Facility Unit 1 Unit 2 Unit 3

Unit 4

[Main operations that have been conducted during the period from December 3, 2015 (the previous announcement data) to December 10, 2015]

Water transfer from the Unit 1 Reactor Building to the High Temperature Incinerator Building and the Process Main Building was conducted whenever necessary

Water transfer from the Unit 2 T/B to the High Temperature Incinerator Building and the Process Main Building was conducted whenever necessary.

Water transfer from the Unit 3 T/B to the High Temperature Incinerator Building was conducted whenever necessary.

Since Nov. 4, the operation of the Cesium Adsorption Apparatus has been suspended.

The operation of the 2nd Cesium Adsorption Apparatus has been conducted; the availability factor has been 42% (previously assumed: 50%)

On Dec. 5, the operation of the 2nd Cesium Adsorption Apparatus was restarted. On Dec. 3, water transfer from the Unit 1 House Boiler Room to the Unit 1 T/B was conducted.

On Dec. 3, water transfer from the Unit 3 Underground Storage Facility for Radioactive Waste to the Unit 3 Radioactive Waste Treatment Facility was conducted. On Dec. 7, water transfer from the Unit 2 Additional Underground Storage Facility for Radioactive Waste to the Unit 2 Radioactive Waste Treatment Facility was conducted

On Dec. 6, water transfer from the Unit 1 T/B to the Unit 1 Radioactive Waste Treatment Facility was conducted.

Storage capacity of treated water was increased by starting the operations of new storage tanks.

m the bottom

Freated water storage tank (approx. 1,000m³), Strontium-treated water storage tank (approx. 3,000m³)

3 The figures of the class show the operational limits.
43 The figures of the class show the operational limits.
44 The figures of the class show the operational limits.
44 The figures of the class show the operational limits.
45 The figures of the class show the operational limits.
46 The figures of the class show the operational limits.
47 The figures of the class show the operational limits.
48 The figures of the class show the operational limits.
48 The figures of the class show the operational limits.
49 The figures of the class show the operational limits.
40 The figures of the class show the operational limits.
40 The figures of the class show the operational limits.
41 The figures of the class show the operational limits.
42 The figures of the class show the operational limits.
43 The figures of the class show the operational limits.
43 The figures of the class show the operational limits.
44 The figures of the class show the operational limits.
44 The figures of the class show the operational limits.
45 The figures of the class show the operational limits.
45 The figures of the class show the operational limits.
46 The figures of the class show the operational limits.
46 The figures of the class show the operational limits.
47 The figures of the class show the operational limits.
48 The figures of the class show the operational limits.
48 The figures of the class show the operational limits.
48 The figures of the class show the operational limits.
48 The figures of the class show the operational limits.
48 The figures of the class show the operational limits.
48 The figures of the class show the operational limits.
48 The figures of the class show the operational limits.
48 The figures of the class show the operational limits.
48 The figures of the class show the operational limits.

*5 The figure of "Residual water" includes the one of the volumes that have accumulated from the bottom of the tanks to

- the height of so-called "down scale (DS)," where water gauges show 0%. The amount of the residual water of concentrated saltwater is calculated based on that of the water treated through the ALPS and other facilities.
- 6 The data shown here are those of Cs-137.

*6 The data shown here are those of Cs-137. *7 Total rested amount Of Cesium adsorption apparatus and 2nd Cesium adsorption apparatus Breakdown of the treated amount: Cesium adsorption apparatus (3.560m³) And Cesium adsorption apparatus (3.580m³) Breakdown of the cumulative treated amount: Cesium adsorption apparatus (3.78.280m³) and Cesium adsorption apparatus (3.78.280m³) And Cesium adsorption apparatus (3.78.280m³)

 *8 The data of the water levels in the Aeactor Buildings are the data as of *1 am., December 10.
 *9 Breakdown of the used vessels:
 Cesium adsorption apparatus (1/0/te.XCm*)

 *9 Breakdown of the used vessels:
 Cal Cesium adsorption apparatus (1/0/te.XCm*)
 Cesium adsorption apparatus (1/0/te.XCm*)

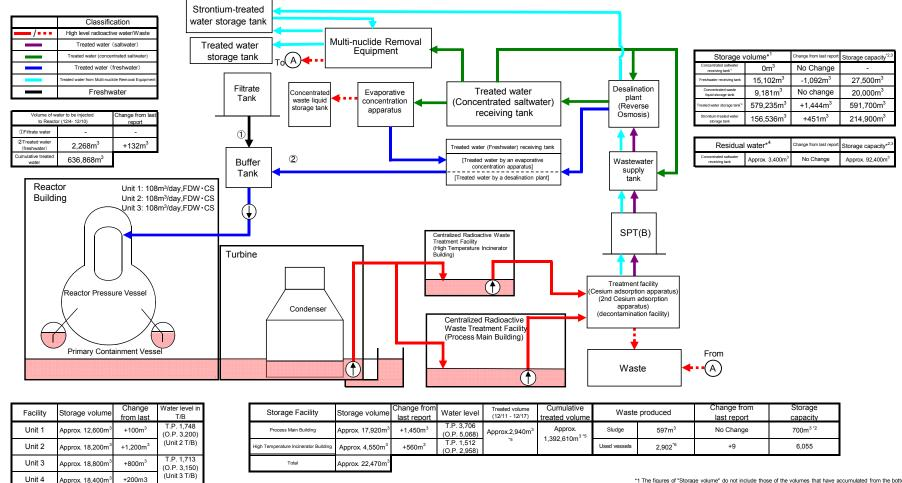
 10 Cesium adsorption apparatus (1/0/te.XCm)
 Cesium adsorption apparatus (1/0/te.XCm*)
 Cesium adsorption apparatus (1/0/te.XCm*)

 10 Cesium adsorption apparatus (1/0/te.XCm)
 Cesium adsorption apparatus (1/0/te.XCm*)
 Cesium adsorption apparatus (1/0/te.XCm*)

 10 Cesium adsorption apparatus (1/0/te.XCm)
 Cesium adsorption apparatus (1/0/te.XCm*)
 Cesium adsorption apparatus (1/0/te.XCm*)

 10 Cesium adsorption apparatus (1/0/te.XCm)
 Cesium adsorption apparatus (1/0/te.XCm*)
 Cesium adsorption apparatus (1/0/te.XCm*)

Storage and treatment of high level radioactive accumulated water (as of December 17, 2015)



[Main operations that are planned to be conducted during the period from December 10, 2015 to December 17, 2015.]

- Water transfer from the Unit 1 Reactor Building to the High Temperature Incinerator Building and the Process Main Building will be conducted whenever necessary.
- Water transfer from the Unit 2 T/B to the High Temperature Incinerator Building and the Process Main Building will be conducted whenever necessary.

Water transfer from the Unit 3 T/B to the High Temperature Incinerator Building will be conducted whenever necessary.

The operation of the Cesium Adsorption Apparatus will continue to be suspended.

Total

Approx. 68,000m

The operation of the 2nd Cesium Adsorption Apparatus is scheduled to resume (assumed Availability Factor 35%).

The operation of the 2nd Cesium Adsorption Apparatus is scheduled to be suspended. Water transfer from the Unit 1 T/B to the Unit 1 Radioactive Waste Treatment Facility will be conducted.

*1 The figures of "Storage volume" do not include those of the volumes that have accumulated from the bottom of the

tanks to the height of so-called "down scale (DS)," where water gauges show 0% *2 The figures of the data show the operational limits.

- *3 The figures of "Storage capacity" do not include those of the volumes that have accumulated from the bottom of the tanks to the height of so-called "down scale (DS)," where water gauges show 0%. However, each tank has the capacity that accomodates
- more than the storage volume that accumulates up to the height of "DS." *4 The figure of "Residual water" includes the one of the volumes that have accumulated from the bottom of the tanks to
- the height of so-called "down scale (DS)," where water gauges show 0%. The amount of the residual water of concentrated saltwater s calculated based on that of the water treated through the ALPS and other facilities.
- is Calculated based on that on the water freeded motogrin the 2cTo and other radiutes. 5 Total treated amount of Cessium adsorption apparatus and adsorption apparatus Breakdown of the treated amount: Cessium adsorption apparatus (0n³) 2nd Cessium adsorption apparatus (2,940m³)
- Breakdown of the cumulative treated amount: Cesium adsorption apparatus (312,850m³) 2nd Cesium adsorption apparatus (1,079,760m³)

*6 Breakdown of the used vessels:

2nd Cesium adsorption apparatus (002) Others: Storage container (1,823),

Cesium adsorption apparatus (682)

Treated column (7) Used vessels (173), Filters and so forth (65)

2437

1937

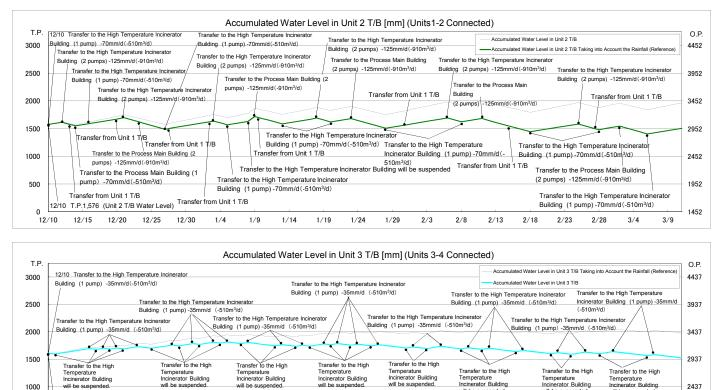
1437


3/9

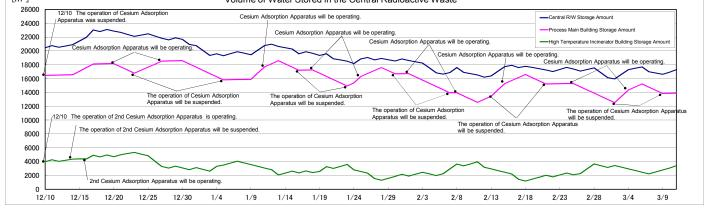
Incinerator Buildin will be suspended

will be suspender

will he susnende







m ³] 300000						Сарас	ity and S	Storage	Volume o	f the Co	ncentrate	ed Saltwa	ater Tan	k						[m 12	
200000	12/10 Multi-nuclide Removal Equipment is operating (under hot test). 12/10 The operation of the Evaporation Concentration Apparatus is suspended. 12/10 The operaion of the other treatment facilities is suspended.													Trank Capacity (Left Scale) Treated Water (Concentrated Saftwater) Receiving Tank Storage Amount (Left Scale) Treated Water (Concentrated Saftwater) Receiving Tank Storage Amount (Left Scale) Concentrated Waste Fluid Storage Amount (Right Scale)							
100000				dual water of o			ich has accur	nulated at												400	
0 4	/10	12/15	12/20	12/25	12/30	1/4	1/9	1/14	1/19	1/24	1/29	2/3	2/8	2/13	2/18	2/23	2/28	3/4	3/9	- 0	

- The amount of water treated with the 2nd Cesium Adsorption Apparatus is estimated to be 780m³/d (Subject to change depending on the factors such as the levels of water accumulated in T/Bs.)

- "Accumulated Water Levels in Unit 2 and 3 T/Bs" are simulated water levels in consideration of the change of the water levels caused by recent rainfall, inflow of groundwater, etc.

in the surrounding areas of the Fukushima Daiichi Nuclear Power Station.

1000

12/10 T.P.1,608

"Accumulated Water Levels in Unit 2 and 3 T/Bs Taking into Account the Rainfall" are simulated water levels which are calculated by adding to the accumulated water water amounts which are assumed to increase at the rate of 5mm a day when the surrounding areas of the Fukushima Daiichi Nuclear Power Station have the rainfall equal to the average amount of rain which fell for three months from August to October in 2008 to 2010.