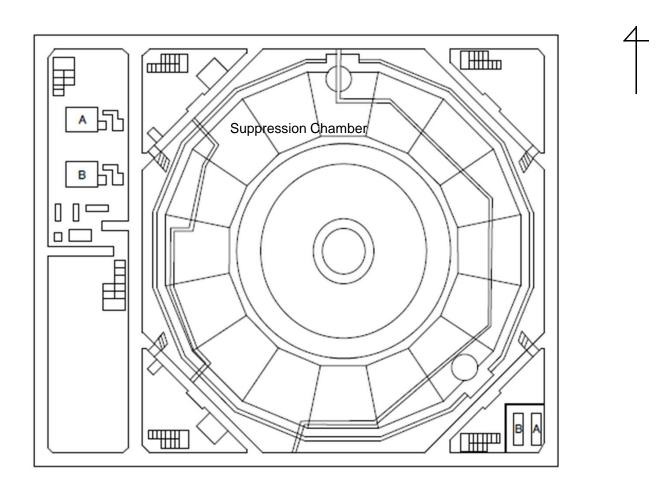
January 29, 2016 Tokyo Electric Power Company

Air Dose Rates inside the Buildings

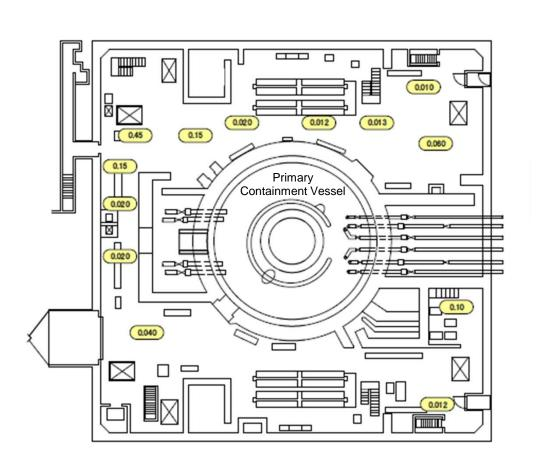
Sampling Period

Unit 4: from November 1, 2015 to November 30, 2015

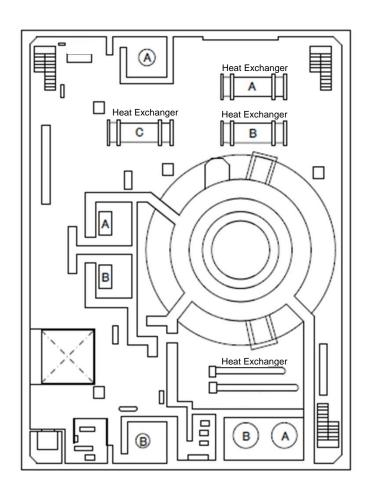
Menter and a second sec		THE PERSON NEW YORK AND NOT THE PERSON NEW YORK
Fukushima Daiichi NPS	Unit 4 Reactor Building Semi-Basement Floor	[mSv/h]



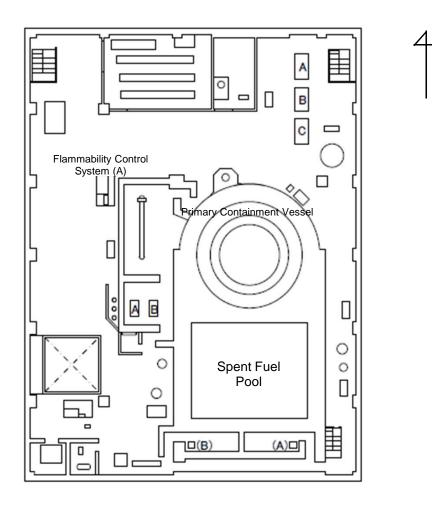
Fukushima Daiichi NPS Unit 4 Reactor Building 1st Floor [mSv/h]	Fukushima Daiichi NPS	Unit 4 Reactor Building 1st Floor	[mSv/h]
---	-----------------------	-----------------------------------	---------



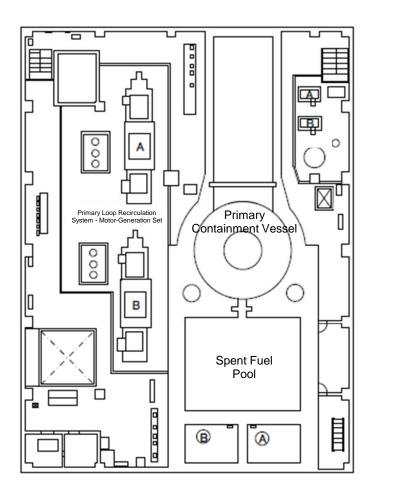
Fukushima Daiichi NPS	Unit 4 Reactor Building 2nd Floor	[mSv/h]



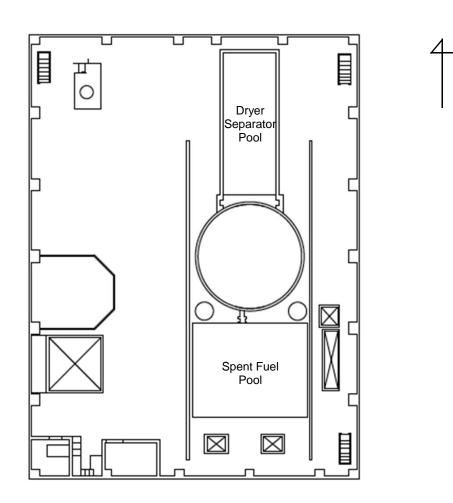
		Contraction and the second second
Fukushima Daiichi NPS	Unit 4 Reactor Building 3rd Floor	[mSv/h]



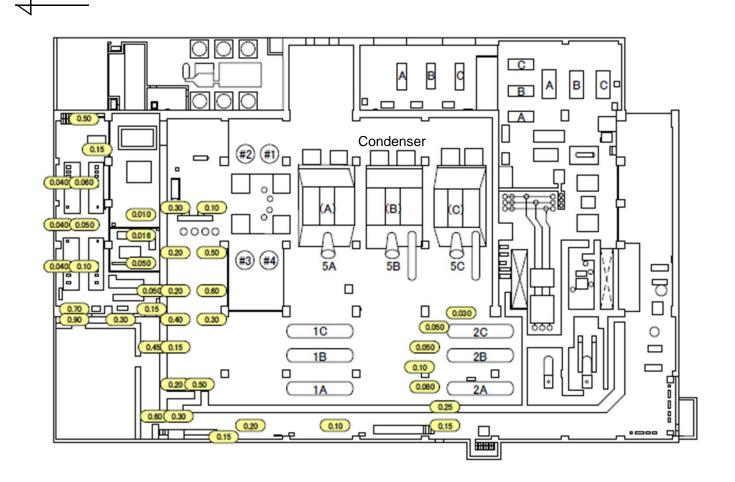
Fukushima Daiichi NPS	Unit 4 Reactor Building 4th Floor	[mSv/h]
-----------------------	-----------------------------------	---------

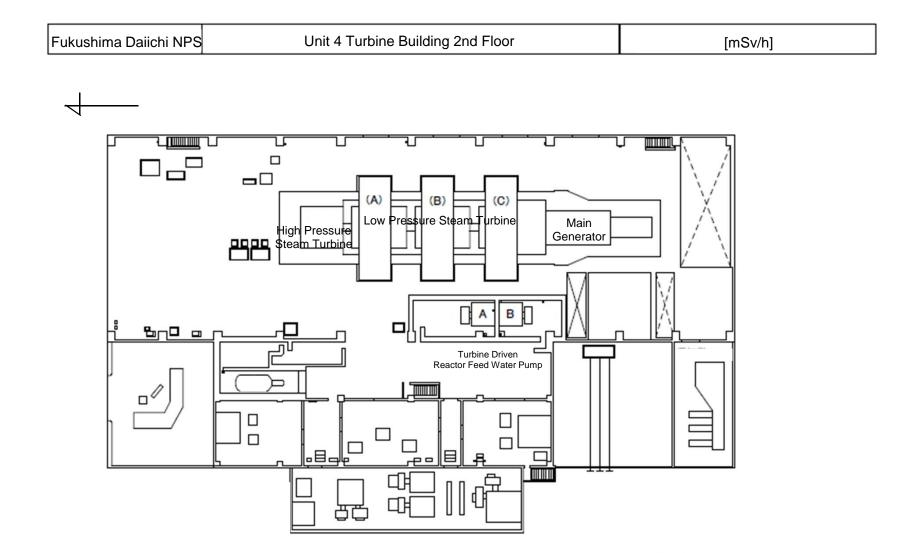


Fukushima Daiichi NPS	Unit 4 Reactor Building 5th Floor	[mSv/h]
-----------------------	-----------------------------------	---------

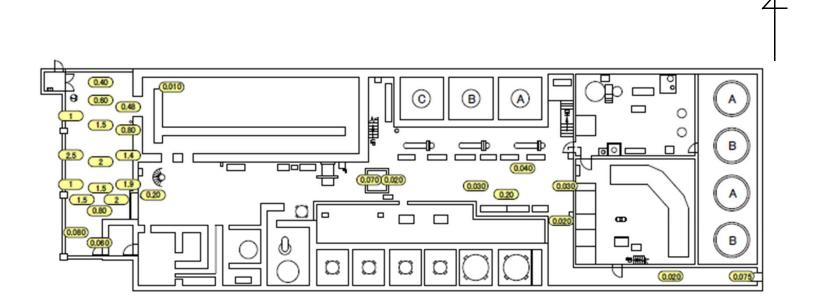


Fukushima Daiichi NPS	Unit 4 Turbine Building 1st Floor	[mSv/h]

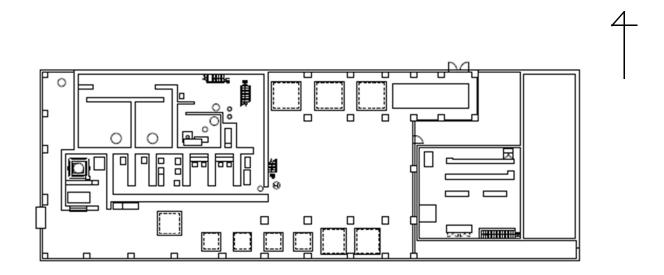




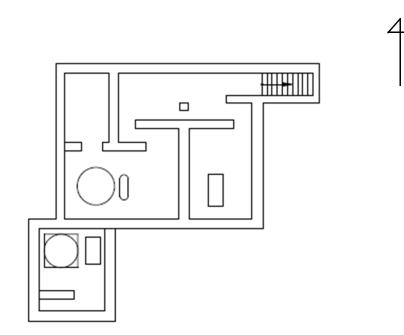
Fukushima Daiichi NPS	Unit 4 Radioactive Waste Treatment Facility 1st Floor	[mSv/h]
-----------------------	---	---------



Fukushima Daiichi NPS	Unit 4 Radioactive Waste Treatment Facility 2nd Floor	[mSv/h]
-----------------------	---	---------



Fukushima Daiichi NPS Unit 4 Radioactive Waste Treatment Facility 3rd Floor [mSv/h]



Fukushima Daiichi NPS	Unit 4 Radioactive Waste Treatment Facility 4th Floor	[mSv/h]
-----------------------	---	---------

