December 28, 2015 Tokyo Electric Power Company

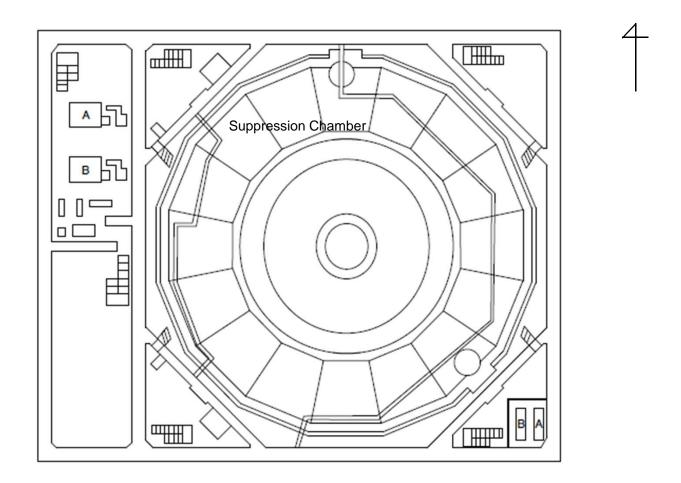
Air Dose Rates inside the Buildings

Sampling Period

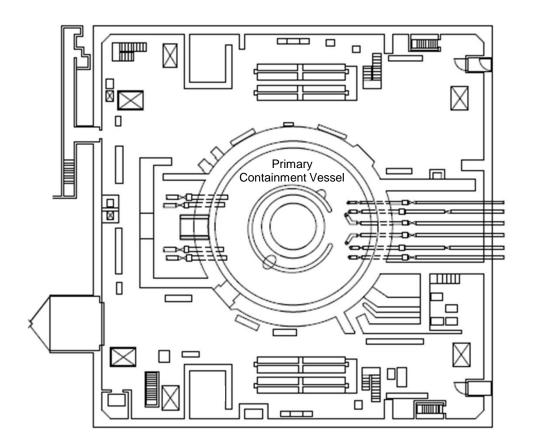
Unit 4: from October 1, 2015 to October 31, 2015

Fukushima	Daiichi	NPS
i ukusiiina	Dancin	

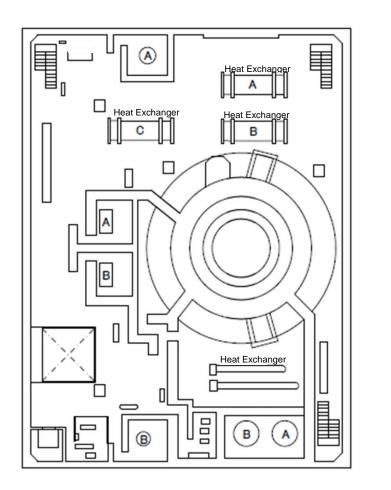
[mSv/h]



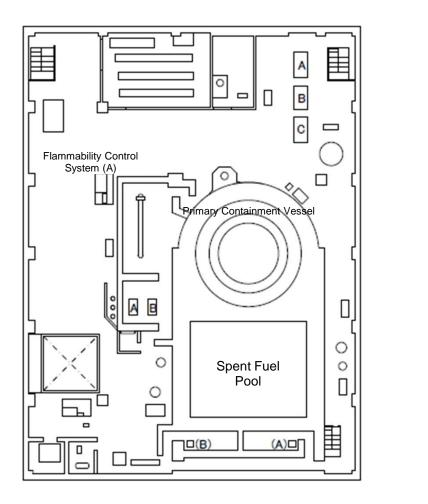
Fukushima Daiichi NPS	Unit 4 Reactor Building 1st Floor	[mSv/h]



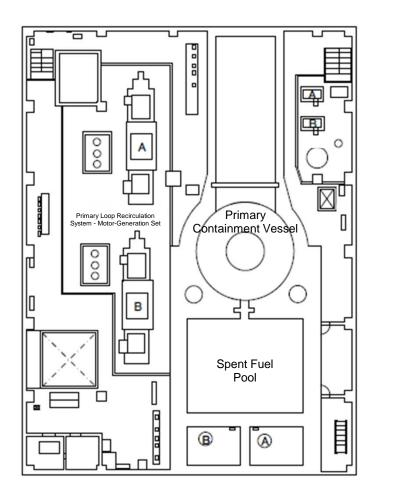
Fukushima Daiichi NPS	Unit 4 Reactor Building 2nd Floor	[mSv/h]



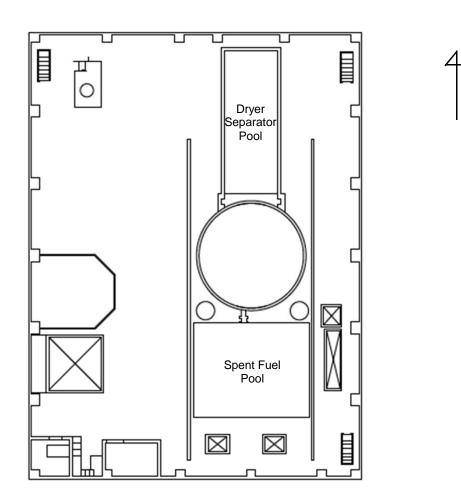
Fukushima Daiichi NPS	Unit 4 Reactor Building 3rd Floor	[mSv/h]



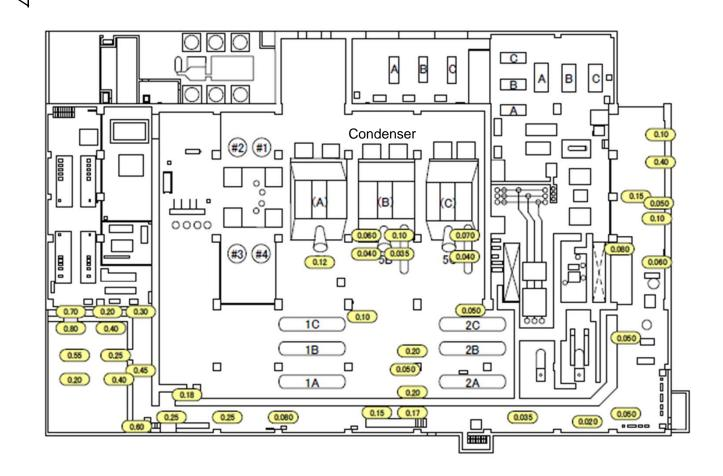
Fukushima Daiichi NPS	Unit 4 Reactor Building 4th Floor	[mSv/h]
-----------------------	-----------------------------------	---------

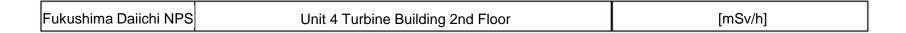


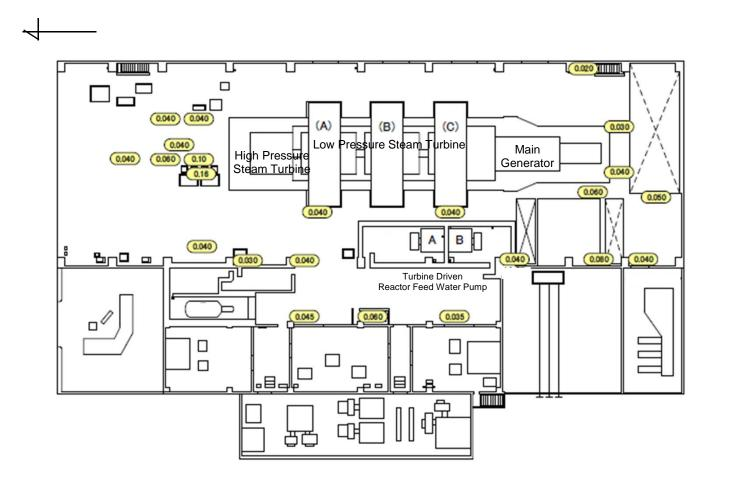
Fukushima Daiichi NPS Unit 4 Reactor Building 5th Floor	[mSv/h]
---	---------



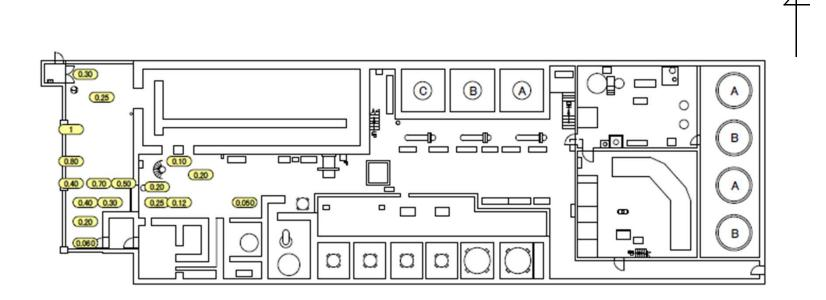
Fukushima Daiichi NPS Unit 4 Turbine Building 1st	Floor [mSv/h]
---	---------------



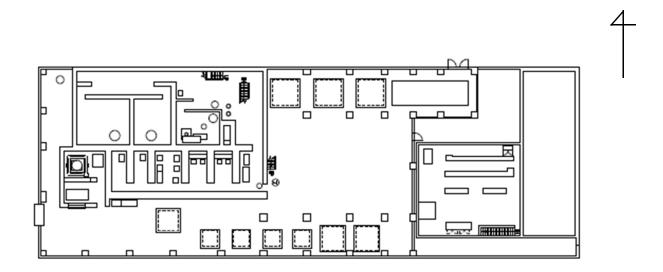




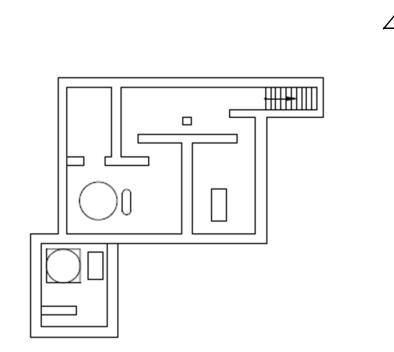
Fukushima Daiichi NPS	Unit 4 Radioactive Waste Treatment Facility 1st Floor	[mSv/h]



Fukushima Daiichi NPS	Unit 4 Radioactive Waste Treatment Facility 2nd Floor	[mSv/h]	



Fukushima Daiichi NPS Unit 4 Radioactive Waste Treatment Facility 3rd Floor [mSv/h]	Fukushima Daiichi NPS	Unit 4 Radioactive Waste Treatment Facility 3rd Floor	[mSv/h]
---	-----------------------	---	---------



Fukushima Daiichi NPS	Unit 4 Radioactive Waste Treatment Facility 4th Floor	[mSv/h]
-----------------------	---	---------

