November 30, 2015 Tokyo Electric Power Company

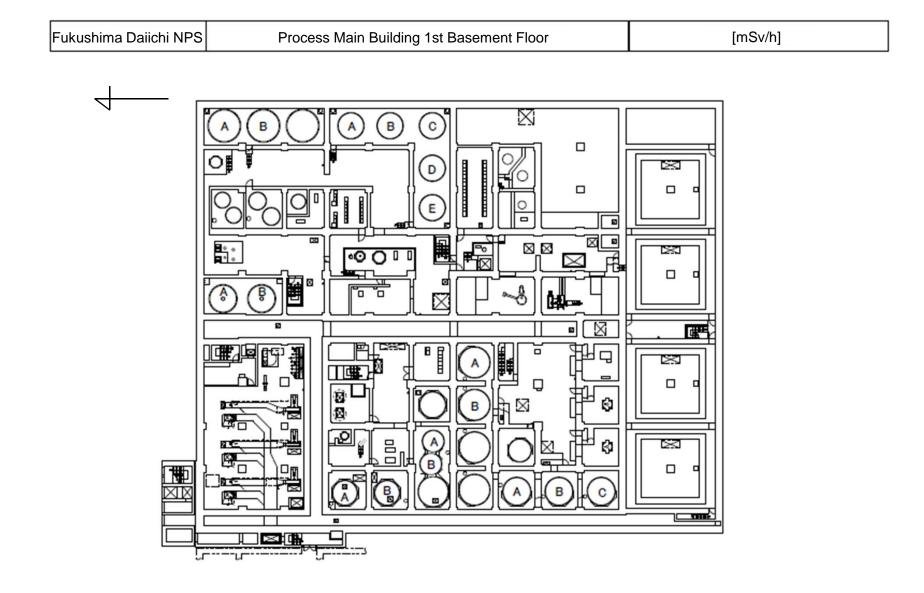
## Air Dose Rates inside the Buildings

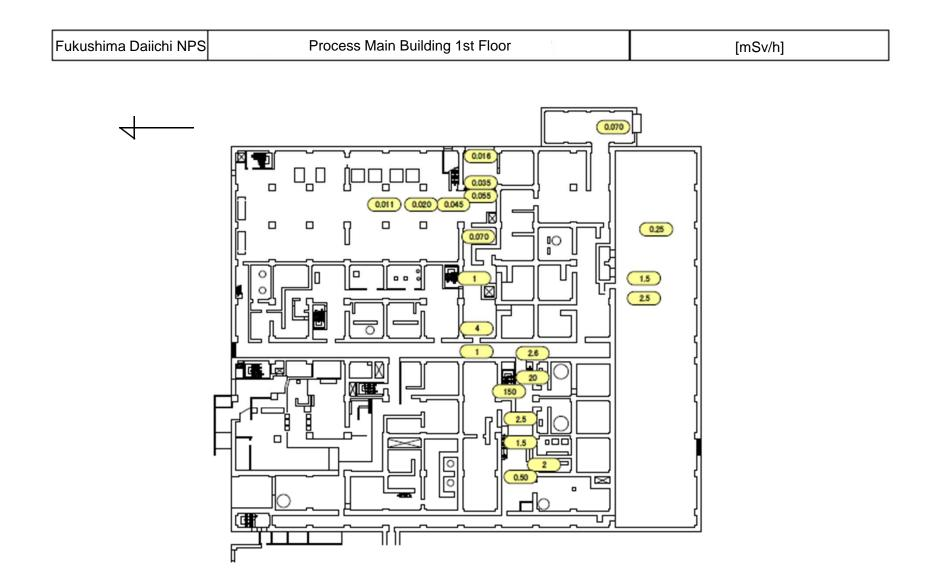
Centralized Radioactive Waste Treatment Facilities

Sampling Period

- · Process Main Building (PM)
- Incinerator and Machine Shop Building (MSW)
- ·High Temperature Incineration Building (HTI)
- ·Site Bunker Building (SB)
- Supression Pool Water Surge Tank Building (SPT)
- ·Spent Fuel Pool Building

- : from April 1, 2015 to September 30, 2015
- : from April 1, 2015 to September 30, 2015
- : from April 1, 2015 to September 30, 2015
- : from April 1, 2015 to September 30, 2015
- : from April 1, 2015 to September 30, 2015
- : from April 1, 2015 to September 30, 2015





Fukushima Daiichi NPS	Process Main Building 2nd Floor	[mSv/h]
4		

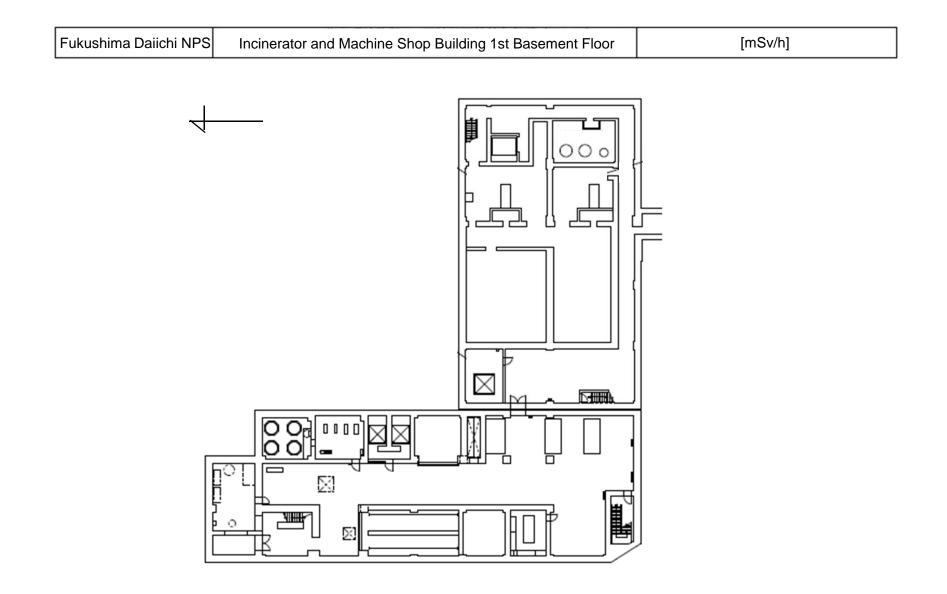
T F		
þ.	Same have have francing the same in the sa	
l		
ſ		
L		
ľ		
۲ ۲		
ľ		
h		
Ę		
Ļ		
(A		
<u>ک</u>		

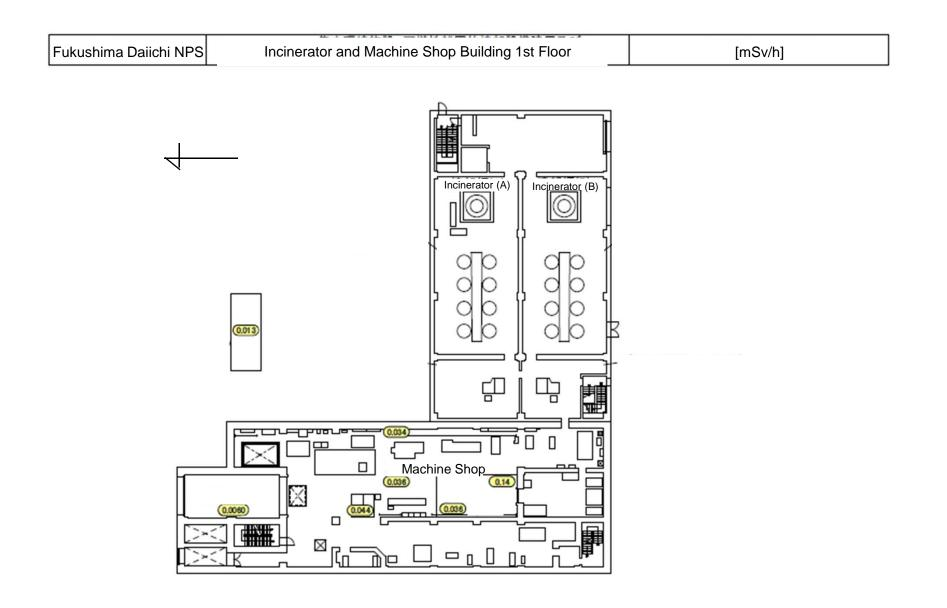
Process Main Building 3rd Floor

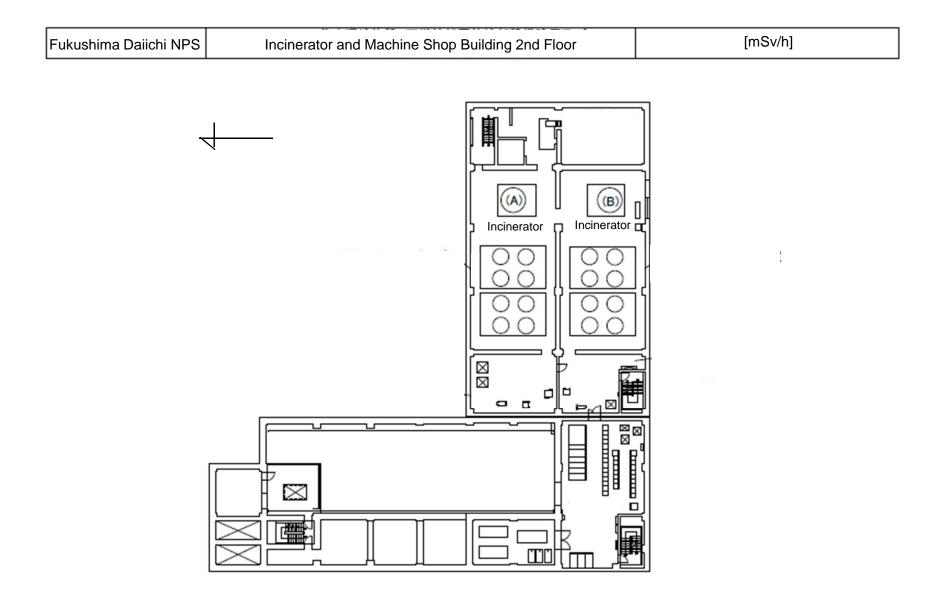
[mSv/h]

Fukushima Daiichi NPS

		Fukushima Daiichi NPS	Process Main Building 4th Floor	[mSv/h]



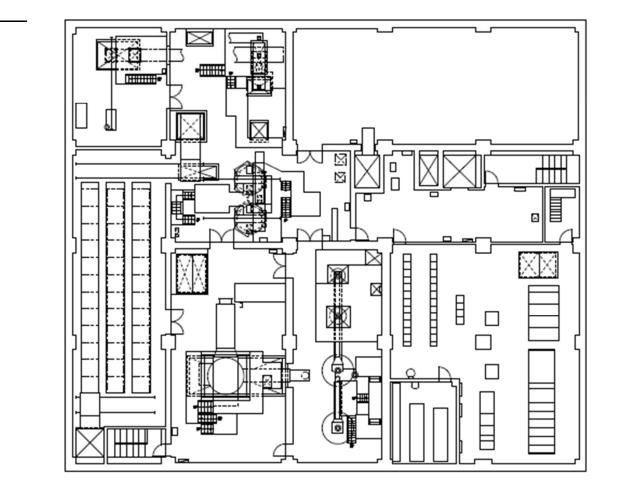




Fukushima Daiichi NPS
-----------------------

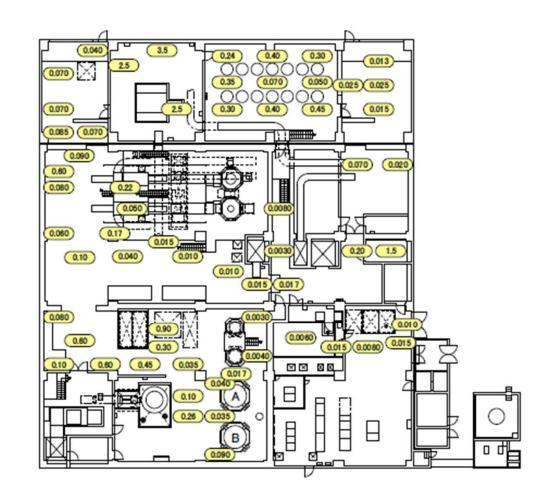
 $\forall$ 

[mSv/h]



Fukushima Daiichi NPS	High Temperature Incineration Building 1st Floor	[mSv/h]
-----------------------	--	---------

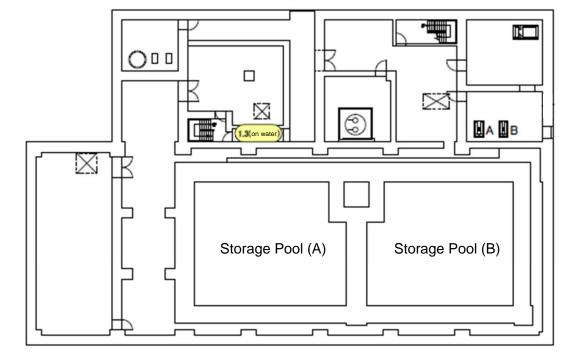
 $\triangleleft$ 

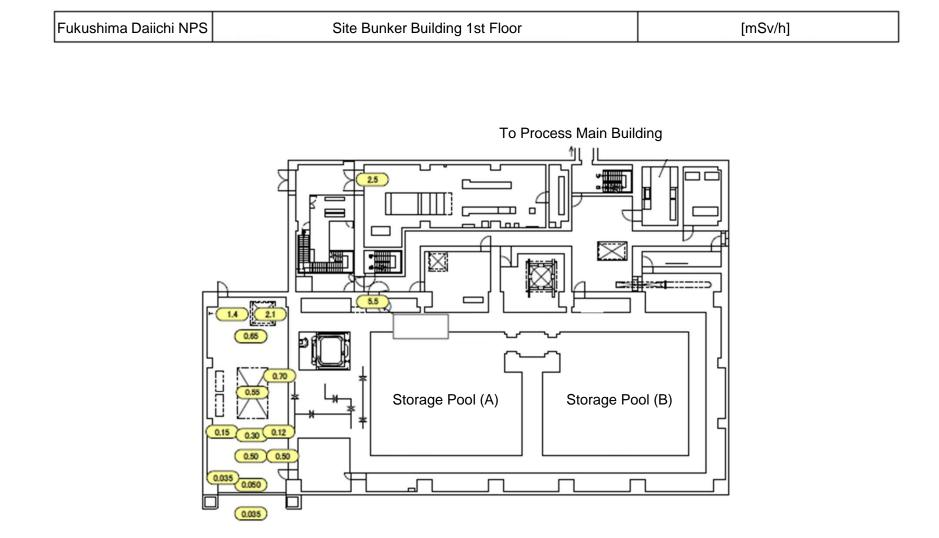


Fukushima Daiichi NPS	High Temperature Incineration Building 2nd Floor	[mSv/h]

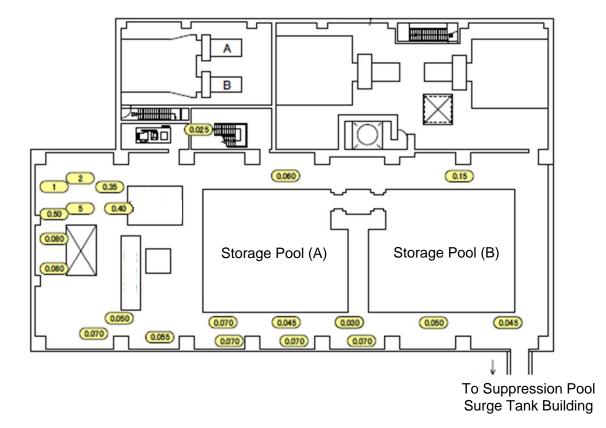
Fukushima	Daiichi	NPS
i ukusiiiina	Dancin	

[mSv/h]

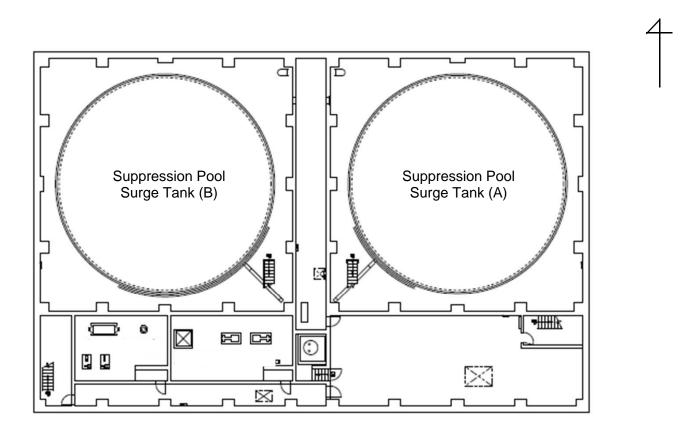




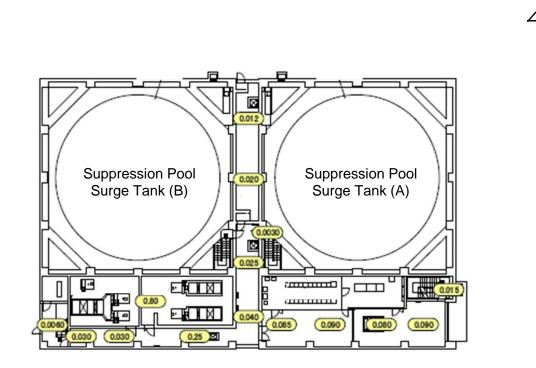
Fukushima Daiichi NPS	Site Bunker Building 2nd Floor	[mSv/h]
-----------------------	--------------------------------	---------

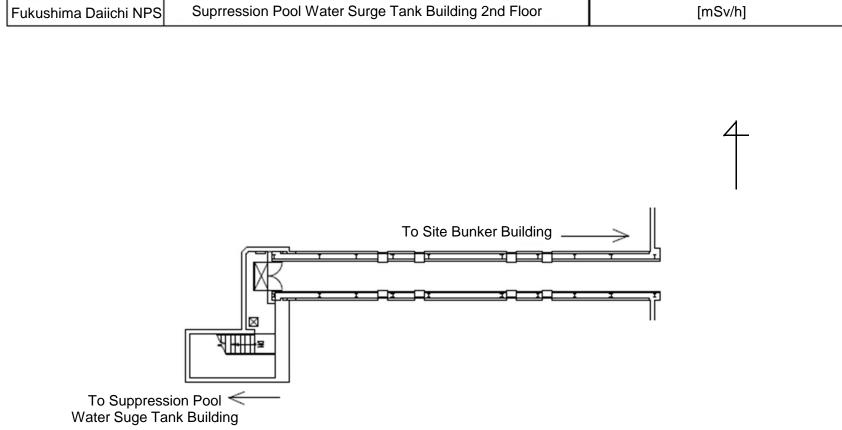






Fukushima Daiichi NPS	Suprression Pool Water Surge Tank Building 1st Floor	[mSv/h]





End and free a	D - " - L *	NDO
Fukushima	Dalichi	NPS

 $\mathcal{A}$ 

Γ₽

1111

Χ

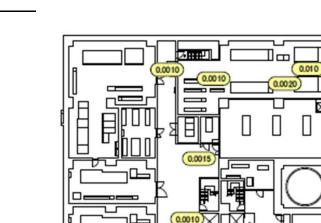
2

日間 o

0

Г

[mSv/h]



0.0008

0.0014

0.0018

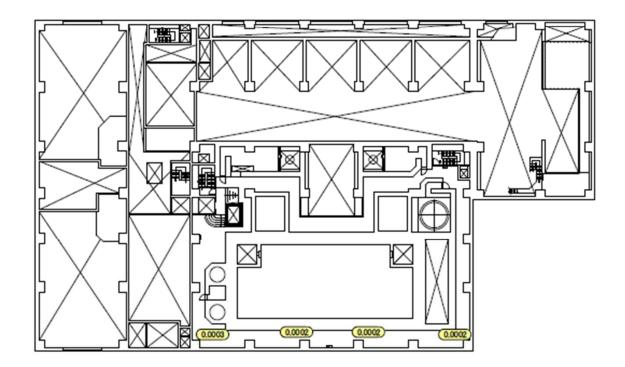
Þ ≞

 $\otimes$ 

0.001

Fukushima Daiichi NPS	Spent Fuel Pool Building 1st Floor	[mSv/h]

Fukushima Daiichi NPS	Spent Fuel Pool Building 2nd Floor	[mSv/h]
<u>↓</u>		



Fukushima Daiichi NPS	Spent Fuel Pool Building 3rd Floor	[mSv/h]

 $\prec$ 

⇒ ⊠ TRADE пπ 66 0.0025 Q ο. ₩ T П ₽ RTE 0.0090 Φ Ē 0.0030 (0.0040) 0 •0 0.0020 0.0020  $\square$  $\boxtimes$ ι. 0.0020 T - Series -0.001 0.0030 0.0040 0002 0.0020 0.012 0.0040 0.0080) 0.0050 0.0060 0.085 0.0030 0.0025 0.040) 0.0070 0.025 0.018 К 0.025 0.0020 0.0020 Spent Fuel Pool 0.0080 0.025 0.0030 0.035 -**P** 0.040 0.035 0.0040 (0.015) XX -¢ 0.0080 (0.0070) 0.0012 0.0060)