# The Great East Japan Earthquake and Current Status of Nuclear Power Stations



#### Table of contents

- 1. Overview of Earthquake, Tsunami and Nuclear Accident
- 2. Completion of the Roadmap towards Restoration from the Accident
- 3. Mid-and-long Term Roadmap
- 4. Current Status
- 5. Lessons Learned and Countermeasures



1. Overview of Earthquake, Tsunami and Nuclear Accident



#### Tohoku Pacific Ocean Earthquake

>Time: 2:46 pm on Fri, March 11, 2011.

▶ Place: Offshore Sanriku coast (northern latitude of 38.062 degrees, east longitude of 142.516 degrees),

24km in depth, Magnitude 9.0

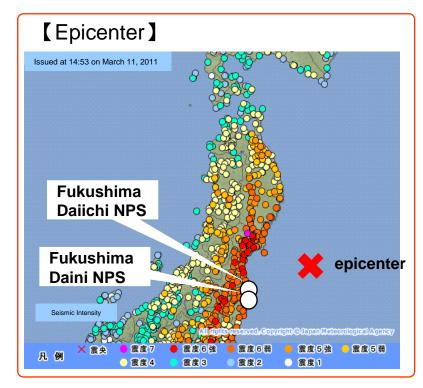
➤ Intensity: Level 7 at Kurihara in Miyagi prefecture

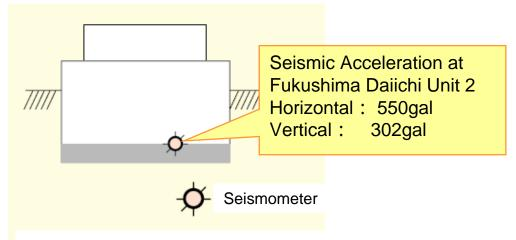
Upper 6 at Naraha, Tomioka, Okuma, and Futaba in Fukushima pref.

Lower 6 at Ishinomaki and Onagawa in Miyagi pref., Tokai in Ibaraki pref.

Lower 5 at Kariwa in Niigata pref.

Level 4 at Rokkasho, Higashidori, Mutsu and Ohma in Aomori pref., Kashiwazaki in Niigata pref.





\* gal: a unit of acceleration defined as cm/s2.



## Seismic Observed Data

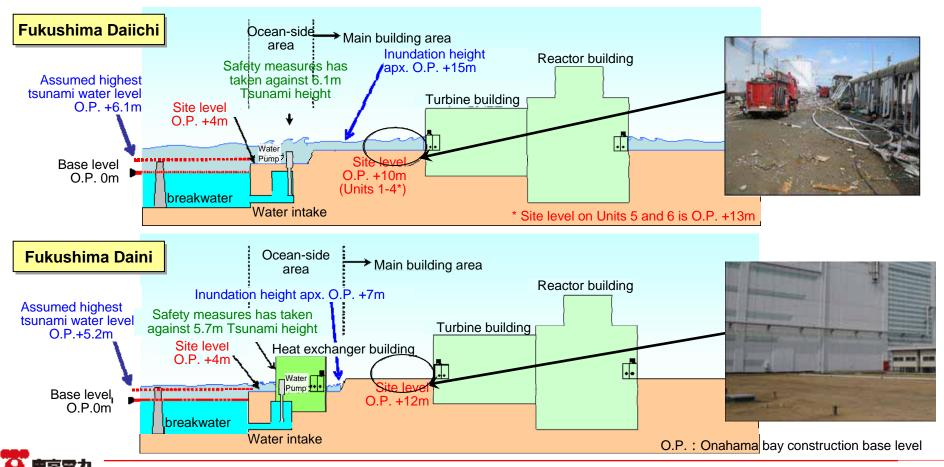
#### Comparison between Basic Earthquake Ground Motion and the record of intensity

Observation Point (The lowest basement of reactor buildings)		Observed data			Maximum Response Acceleration against Basic Earthquake Ground Motion (Gal)		
		Maximum Response Acceleration (gal)					
		Horizontal (N-S)	Horizontal (E-W)	Vertical	Horizontal (N-S)	Horizontal (E-W)	Vertical
Fukushima Daiichi	Unit 1	460	447	258	487	489	412
	Unit 2	348	550	302	441	438	420
	Unit 3	322	507	231	449	441	429
	Unit 4	281	319	200	447	445	422
	Unit 5	311	548	256	452	452	427
	Unit 6	298	444	244	445	448	415
Fukushima Daini	Unit 1	254	230	305	434	434	512
	Unit 2	243	196	232	428	429	504
	Unit 3	277	216	208	428	430	504
	Unit 4	210	205	288	415	415	504

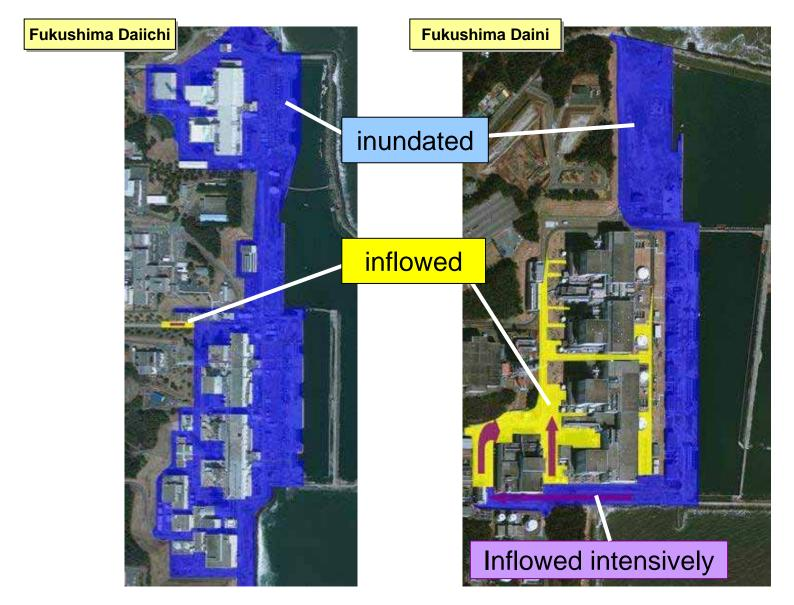


#### Tsunami Height

- ➤ We assessed the impact of tsunami utilizing the latest bathymetry data, etc. in 2009, and took measures against tsunami, whose height is O.P. +6.1m at Fukushima Daiichi and O.P. +5.2m at Fukushima Daini.
- Inundation height was approximately O.P. +15m at Fukushima Daiichi and approximately O.P. +7m at Fukushima Daini.
- Accordingly, we have confirmed that the impact of Tsunami (water level and inundated area) was relatively larger in Fukushima Daiichi than Fukushima Daini.



#### Inundated and Inflowed Area at Fukushima Daiichi and Daini Site





# Fukushima Daiichi being struck by the tsunami (1)

#### Taken from near the south side of Unit 5, looking east



#### Taken from radwaste building 4th floor, looking north





O.P.: Onahama bay construction base level

# Fukushima Daiichi being struck by the tsunami (2)

**Unit 3 Sea Pump Area** 

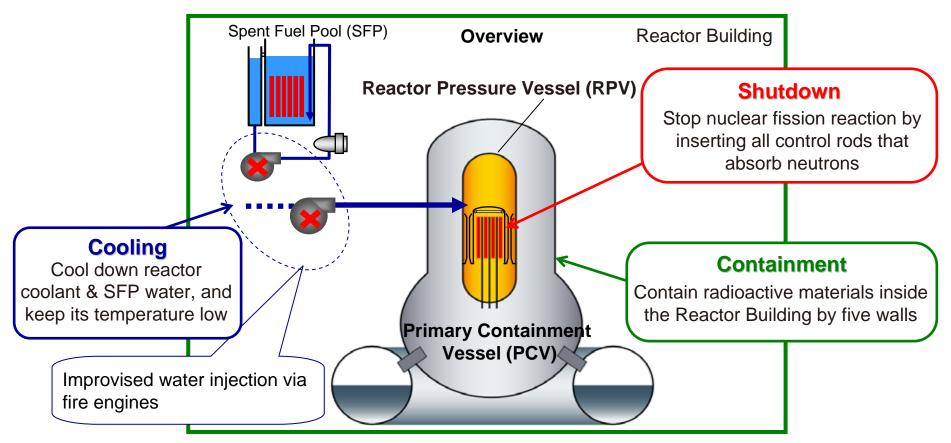


Unit 5,6 Intake Screen Area



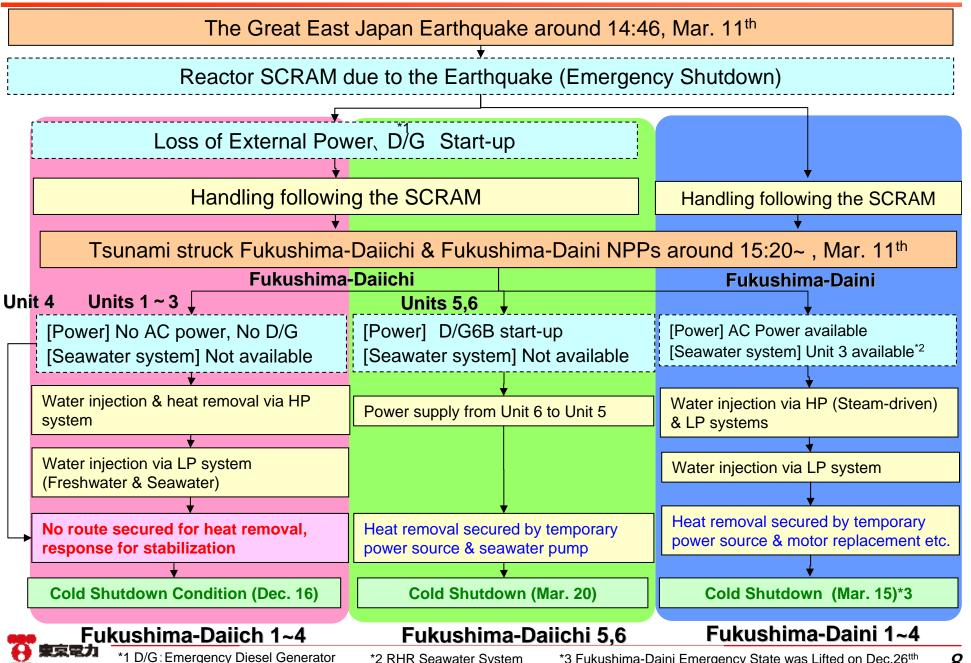
#### Impacts for Safety Function

- Nuclear fission chain reaction was stopped by automatic shutdown with all control rods inserted at the same time of the earthquake
- Off-site power was lost due to the impact of the earthquake, etc. and emergency generator started up. However emergency power became unavailable due to flooding by the tsunami except for Unit 6.
- Finally the "Cooling" function for the reactors and spent fuel pools of Units 1 to 4 were lost due to the loss of AC power supply and seawater systems, etc. caused by the tsunami.
- "Containment" function was impaired with high level contaminated water found in turbine buildings.

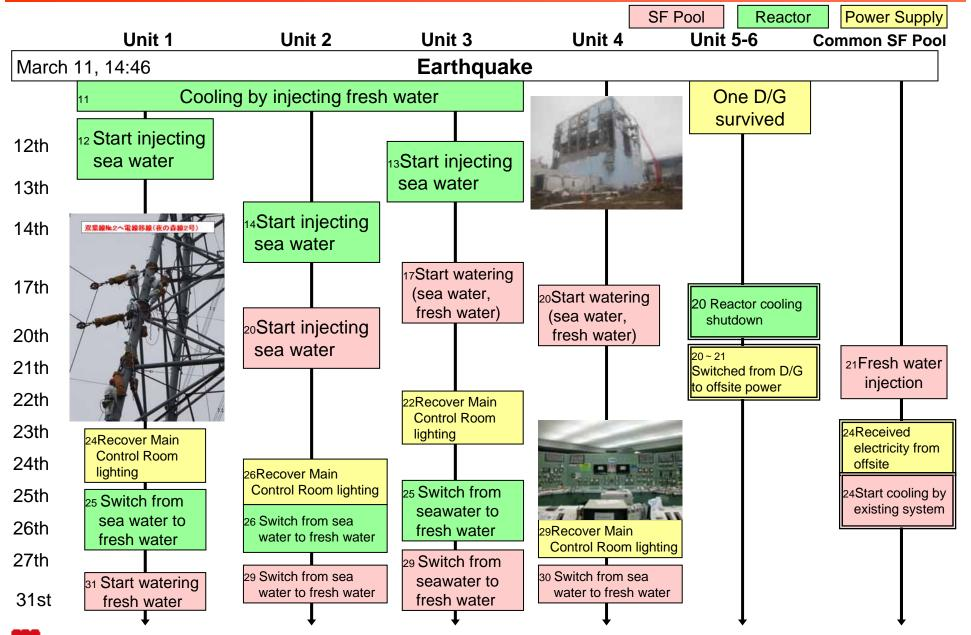




## Progress towards Cold Shutdown Status in each Unit (Outline)



# Chronology of Fuel Cooling (Fukushima Daiichi)



## Fukushima-Daiichi Accident response - Main Control Room

#### On-site testimony:

"When the power source failed, we felt completely helpless."

"Heated discussion broke out among the operators regarding whether it was important to remain in the control room without power and lights."

"I bowed to ask them to remain here and somehow they agreed."



# Fukushima-Daiichi Accident Response – Water Injection

#### On-site testimony:

"As the tremendous aftershocks occurred, with our full face masks still on, we frantically headed off to the upper ground."

"While laying down cables at night, entailing the search of penetrations and terminal treatment work, we were terrified that we might be electrocuted due to the outside water puddles."



# Measure to Decrease Pressure of PCV (Ventilation)

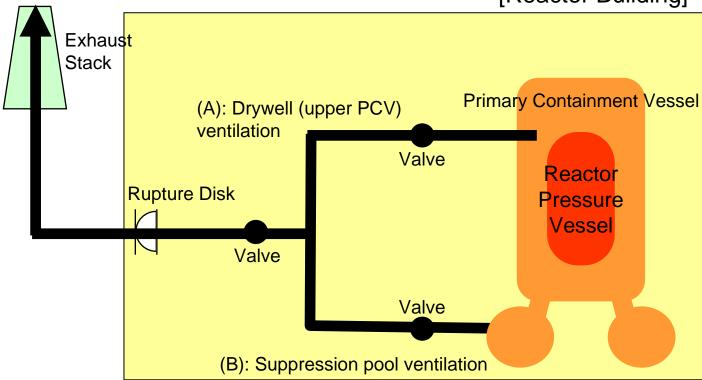
Implemented ventilation to reduce the pressure of Primary Containment Vessel (PCV) in Units 1-3 to prevent PCV from getting over pressured.



#### Worker's testimony:

"When I climbed on top of the torus to reach for the high positioned valve, the soles of my boots quickly melted away."

#### [Reactor Building]





#### **Radiation Control**

- ▶6 TEPCO employees were exposed to more than 250 mSv radiation dosage during restoration work after the accident. Maximum exposure was approximately 670 mSv.
- ➤ 167 workers including TEPCO employees and partner companies' workers were exposed to more than 100 mSv radiation dosage.
- ➤ No health problem due to acute radiation injury has been observed.

(The radiation limit for emergency workers was increased to 250mSv on March 14, 2011 due to the accident, but it is now returned to 100mSv with some exceptions.)





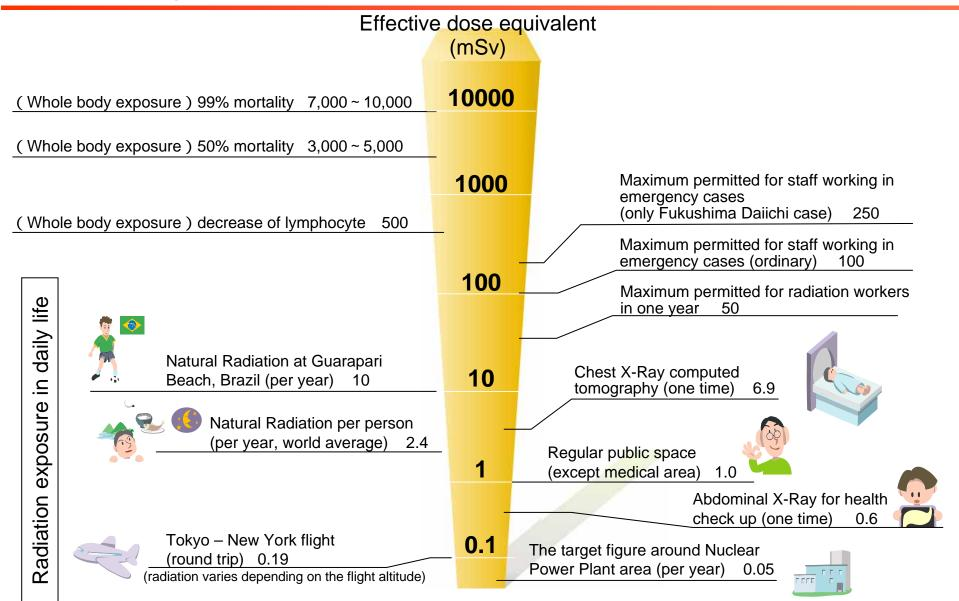


Screening for workers

**Screening Drilling** 



## Relationship between Health and Radiation Dose

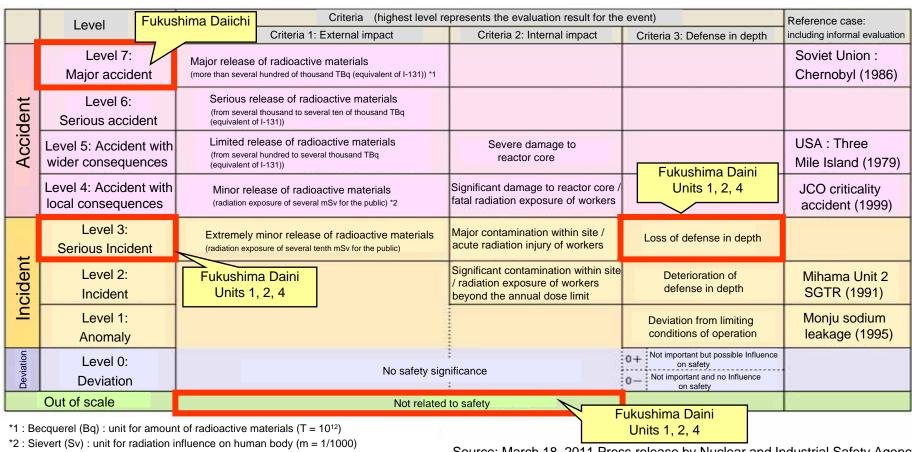




(Note) The amount of natural radiation is including the effect of inhalation of Radon. (source) UNSCEAR 2000 Report, "Sources and Effects of Ionizing Radiation" etc.

## INES (International Nuclear Event Scale) Evaluation

- > On April 12, Nuclear and Industrial Safety Agency released as below:
  - Tentatively assigned Level 7 on INES for the accident at Fukushima Daiichi Nuclear Power Station.
  - In this regard however, the amount of released radioactive materials is one-tenth as much as the accident at Chernobyl.
- > We are wrestling with hurdles such as cooling the reactors or reducing the diffusion of radioactive materials in order to resolve the situation as soon as possible. We will commit in full force to resolve this situation along with close coordination and cooperation with the national and local governments.





## [Reference] Core Cooling System under Normal Shutdown

- Nuclear fuels continue to generate decay heat even after stop of fission by control rod insertion.
- In order to remove decay heat, "Residual Heat Removal System (RHR)" is installed. RHR pumps circulate reactor coolant and remove heat by sea water through heat exchanger in "Residual Heat Removal Sea water System"
- This will enable fuels in reactors to be kept in stabilized cooling state (under 65).

