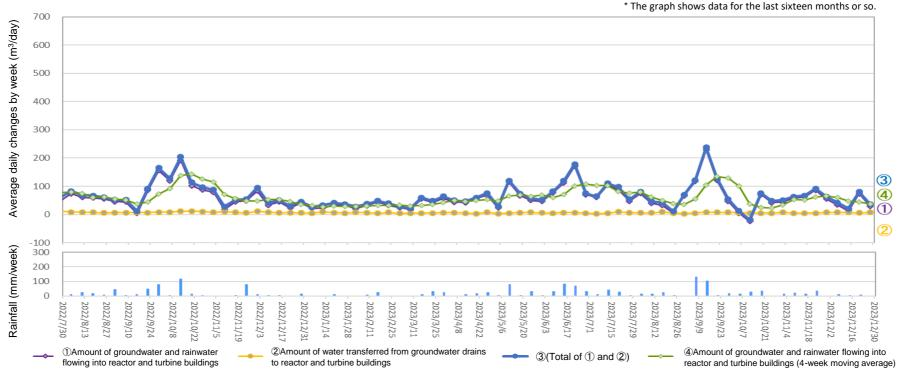
[m³/day]

Changes in the amount of water transferred from groundwater drains to reactor and turbine buildings and in the amount of groundwater and rainwater flowing into the buildings



Amount of water transferred from groundwater drains to reactor and turbine buildings (From December 21, 2023 to December 27, 2023)

Date	Temporary storage tanks			
	Α	В	С	Total (α)
From Dec 21 to Dec 27	0	0	0	0

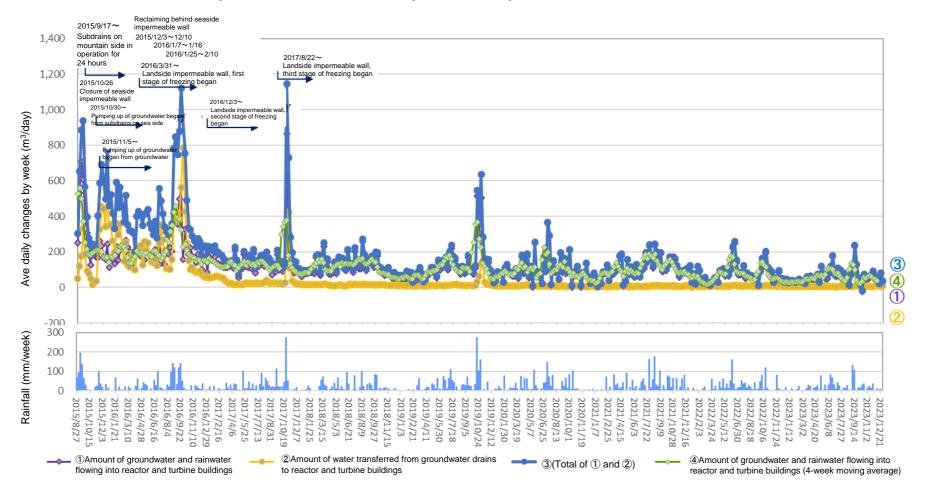
(Reference) improved wells and well points				(Reference)
Between Units 1-2	Between Units 2-3	Between Units 3-4	Total (β)	Amount of water transferred to turbine buildings $[(\alpha)+(\beta)]$
7	0	0	7	7

①Amount of groundwater and rainwater flowing into reactor and turbine buildings: 29 m³/day, ②Amount of water transferred from groundwater drains to reactor and turbine buildings: 7 m³/day, ③(Total of ① and ②): 36 m³/day, Rainfall: 0.0 mm/week

There may be a difference between the sum of the individual data and the total value since the total value is the sum of the data with the first decimal place.

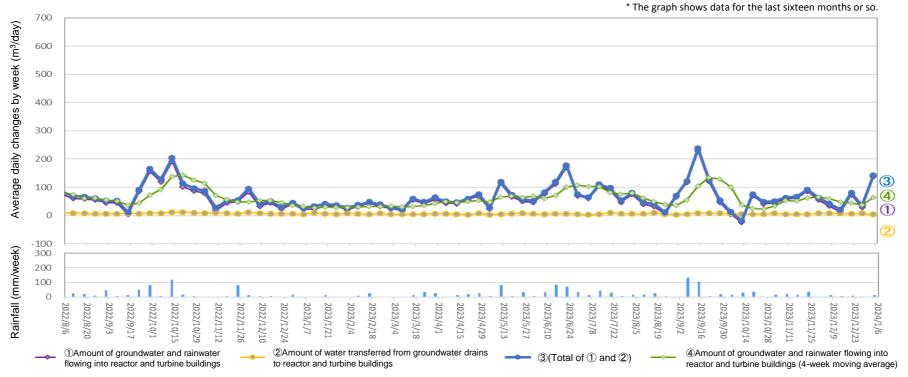
^{*} Amount of groundwater and rainwater flowing into reactor and turbine buildings may be estimated to be a negative value due to an error in the calculation. (Reference) ④Amount of groundwater and rainwater flowing into reactor and turbine buildings (4-week moving average): 37 m³/day

(Reference) Changes in the amount of water transferred from groundwater drains to reactor and turbine buildings and in the amount of groundwater and rainwater flowing into the buildings from the start of measurement



[m³/day]

Changes in the amount of water transferred from groundwater drains to reactor and turbine buildings and in the amount of groundwater and rainwater flowing into the buildings



Amount of water transferred from groundwater drains to reactor and turbine buildings (From December 28, 2023 to January 3, 2024)

	Temporary storage tanks			
Date	Α	В	С	Total (α)
From Dec 28 to Jan 3	0	0	0	0

(Reference) improved wells and well points				(Reference)
Between Units 1-2	Between Units 2-3	Between Units 3-4	Total (β)	Amount of water transferred to turbine buildings $[(\alpha)+(\beta)]$
4	0	0	4	4

①Amount of groundwater and rainwater flowing into reactor and turbine buildings: 138 m³/day, ②Amount of water transferred from groundwater drains to reactor and turbine buildings: 4 m³/day, ③(Total of ① and ②): 142 m³/day, Rainfall: 9.5 mm/week

There may be a difference between the sum of the individual data and the total value since the total value is the sum of the data with the first decimal place.

^{*} Amount of groundwater and rainwater flowing into reactor and turbine buildings may be estimated to be a negative value due to an error in the calculation. (Reference) ④Amount of groundwater and rainwater flowing into reactor and turbine buildings (4-week moving average): 63 m³/day

(Reference) Changes in the amount of water transferred from groundwater drains to reactor and turbine buildings and in the amount of groundwater and rainwater flowing into the buildings from the start of measurement

