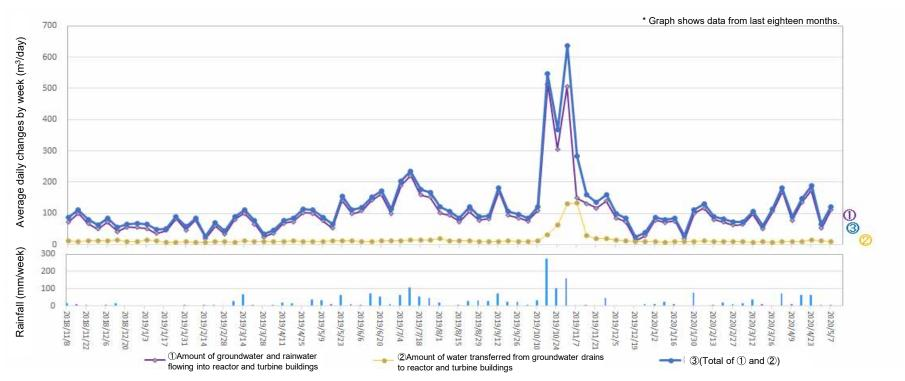
## Changes in the amount of water transferred from groundwater drains to reactor and turbine buildings and in the amount of groundwater and rainwater flowing into the buildings



Amount of water transferred from groundwater drains to reactor and turbine buildings (From Apr 30, 2020 to May 6, 2020)

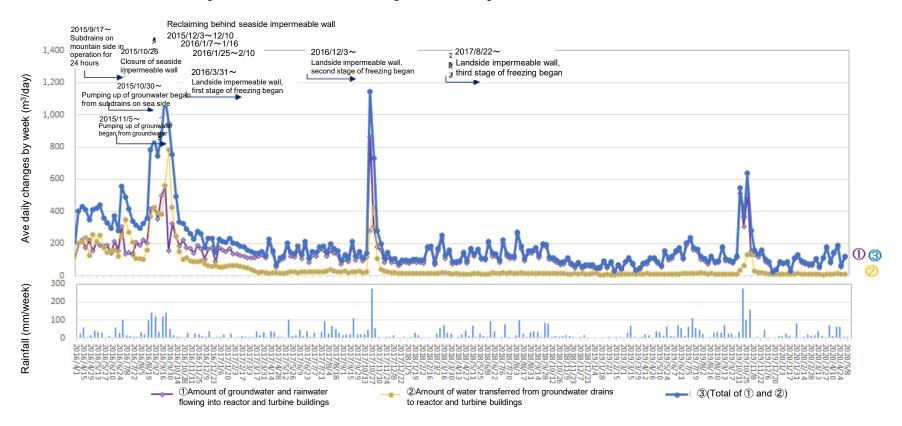
Date	Temporary storage tanks			
	Α	В	С	Total (α)
From Apr 30 to May 6	0	0	0	0

				[m³/day]
(Reference) improved wells and well points				(Reference)
Between Units 1-2	Between Units 2-3	Between Units 3-4	Total (β)	Amount of water transferred to turbine buildings [(α)+(β)]
9	0	0	9	9

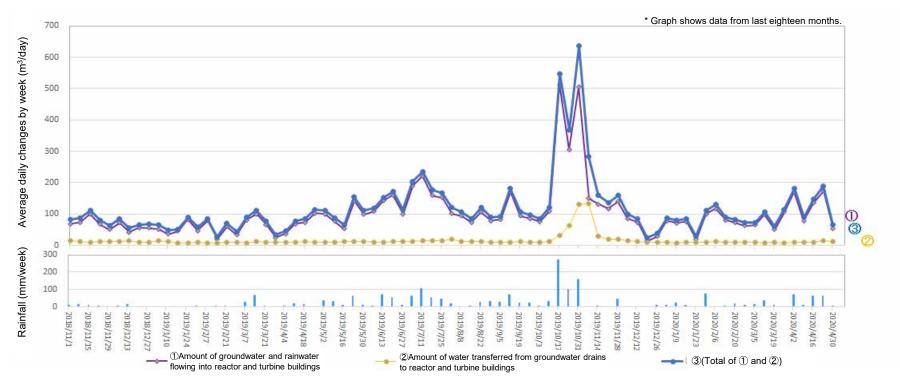
<sup>\*</sup> ①Amount of groundwater and rainwater flowing into reactor and turbine buildinfgs: 112m³/day, ②Amount of water transferred from groundwater drains to reactor and turbine buildings: 9m³/day, ③(Total of ① and ②): 121m³/day, Rainfall: 2mm/week

<sup>\*</sup> There are cases where there is a difference between the sum of each number on the table above and the "total" because the "total" is the sum of numbers with one digit after the decimal point.

(Reference) Changes in the amount of water transferred from groundwater drains to reactor and turbine buildings and in the amount of groundwater and rainwater flowing into the buildings from the start of measurement



## Changes in the amount of water transferred from groundwater drains to reactor and turbine buildings and in the amount of groundwater and rainwater flowing into the buildings



Amount of water transferred from groundwater drains to reactor and turbine buildings (From Apr 23, 2020 to Apr 29, 2020)

Date	Temporary storage tanks			
	Α	В	С	Total (α)
From Apr 23 to Apr 29	0	0	0	0

				[m³/day]
(Reference) improved wells and well points				(Reference)
Between Units 1-2	Between Units 2-3	Between Units 3-4	Total (β)	Amount of water transferred to turbine buildings $[(\alpha)+(\beta)]$
12	0	0	12	12

<sup>\*</sup> ①Amount of groundwater and rainwater flowing into reactor and turbine buildings: 53m³/day, ②Amount of water transferred from groundwater drains to reactor and turbine buildings: 12m³/day, ③(Total of ① and ②): 65m³/day, Rainfall: 7mm/week

<sup>\*</sup> There are cases where there is a difference between the sum of each number on the table above and the "total" because the "total" is the sum of numbers with one digit after the decimal point.

(Reference) Changes in the amount of water transferred from groundwater drains to reactor and turbine buildings and in the amount of groundwater and rainwater flowing into the buildings from the start of measurement

